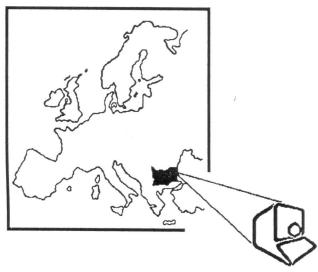
# COMPUTER SYSTEMS AND COMPUTER - AIDED APPLICATIONS





# **PROCEEDINGS**

of the 10th International Conference
"Systems for Automation of Engineering and Research"
and DECUS NUG Seminar

September 27-29, 1996

#### COMPUTER SYSTEMS AND COMPUTER - AIDED APPLICATIONS

Proceedings of the 10th International Conference "SAER '96 and DECUS NUG Seminar'96

September 27-29, 1996, St. Konstantin resort, Varna, BULGARIA

Editors: Angel POPOV, Ph.D. (Associated Professor) Radi ROMANSKY, Ph.D. (Associated Professor)

ISBN 954-8329-12-3

Published by: SAER Forum Group and DECUS NUG, Bulgaria P.O. Box 90, 1756 Sofia, BULGARIA

Printed by: Printing House of USB, Sofia, BULGARIA

The book is printed in 150 copies

# COMPUTER SYSTEMS AND COMPUTER - AIDED APPLICATION

Under the patronage of the Ministry of Education, Science and Technologies; Bulgaria

Proceedings
of the 10th International Conference
"Systems for Automation of Engineering and Research" (SAER '96)
and DECUS National Users Group Seminar '96

September 27-29, 1996 St. Konstantin resort, Varna, BULGARIA

Edited by
Angel POPOV, Ph.D. (Associated Professor)
Radi ROMANSKY, Ph.D. (Associated Professor)
Department of Computer Systems
Technical University of Sofia, Bulgaria

## Copyright © 1996

All rights reserved for SAER Forum Group and DECUS NUG Bulgaria. No part of this publication may be reproduced, stored in a retrieval system or transmitted, in any form or by any means, electronic, mechanical, photocopying, recording or otherwise, without the prior permission of the copyright owner.

## Organizers and Publishers:

SAER Forum Group (Technical University - Sofia) P.O. Box 90, Sofia 1756, BULGARIA Phone: (+359 2) 636-20-17; (+359 2) 636-32-81 E-mail: anp@ymei.acad.bg; Fax: (+359 2) 683-125 итни 6

DECUS NUG - Bulgaria ("Progres" CAD R&D Centre) P.O. Box 112, Sofia 1113, BULGARIA Phone: (+359 2) 705-257; Fax: (+359 2) 703-556

0

ISBN 954-8329-12-3

The Proceedings of SAER '96 & DECUS NUG Seminar '96 are printed by Printing House of Union of Scientists in Bulgaria.

# SAER '96 and DECUS NUG Seminar '96 are organized under the auspices and financial support of:

CAD Research and Development Centre Bulgaria



Technical University - Sofia Bulgaria



FESTO-Bulgaria EOOD



National Science Fund Ministry of Education, Science and Technologies; Bulgaria



Union of Scientists in Bulgaria



M. Teodosieva, G. Krastev (Bulgaria) Translator of the Automated System for Research of Petrol Engines	142
D. Dobrudjaliev, D. Georgiev (Bulgaria) Software System for Projecting the Compound of Glasses with Predictably Determined Properties	147
Automation of Research Experiment	
T. Aliyev, O. Nusratov, T. Mirzoyev (Azerbaijan) The Algorithms for Diagnosis Continuously-Steady and Continuously-Iterative Processes Proceeding with Slow Proceeding	152
I. Antonov, M. Angelov (Bulgaria) Integral Methods for Investigation of Two Dimensional Two-Phase Turbulent Jets	156
V. Fustik (Macedonia), M. Ivkovic (Yugoslavia) A Practical Experiments and Computer Simulation of Connecting a New Power System to the Existing Interconnection	161
Rav. Galaulin, Rish. Galaulin, J. Bakirov, D. Bogdanov, C. Shulupin, M. Khabibullin (Rep. of Bashkortostan, Russia) Computer-Aided Laser-Optoelectronic "OPTEL" Systems for Measuring Geometry of Complex Shaped Objects	166
R. Ilarionov, T. Iliev (Bulgaria) A Graphic Interface Module for Control of Asynchronous Motors	171
T. Iliev, R. Ilarionov (Bulgaria) An Interface Module for Investigating Synchronous Machines by means of PC	176
I. Baev, V. Lilkov (Bulgaria) Numerical Integration of Differential Equations in Non-Equilibrium Processes in MOS-Structures	182
V. Naboko, St. Marinov, S. Naboko (Bulgaria) Multichannel Data Acquisition System for Lidar Measurements	187
S. Naboko (Bulgaria) Program Package for Express Analyse and Registration of Lidar Information	192
S. Penchev, V. Naboko, V. Pencheva, L. Mihov, L. Penchev (Bulgaria) A Lidar Employing High-Power Pulsed Diode Laser. Attempt for Realization and Prospects of Development	197
Tashev (Bulgaria)     Optimization Methods application for Passive Filter Design	201
R. Shkevov, Y. Ivanov, S. Chapkunov (Bulgaria) Calibration and Range Selection of the Temperature Probes Applied in Intelligent Measuring Systems (presented on SAER'95 Int'l Conf.)	206
CASE, Information Systems and Data Management	
D. Kolar (Czech Republic) Development Tools for Embedded Systems	211
M. Benes, T. Hruska, M. Macel (Czech Republic) Bootstrapping of an Object-Oriented Database System	216

### 11th International Conference "SYSTEMS FOR AUTOMATION OF ENGINEERING AND RESEARCH" (SAER '97) and DECUS NUG Seminar '97

## October 7 - 9, 1997, St. Konstantin resort Varna, BULGARIA

# First Announcement and Call for Papers

To take part in SAER '97 & Seminar '97 You should send to the address of the Program Committee before March 1st, 1997 the following:

— application form

-two copies of full-length unpublished paper in English (complete manuscript) up to 5 pages.

The paper should be prepared in camera-ready form on white standard A4 page. Pagination is not required (it could be done in pencil on the back of the sheet). The left, upper and lower margins should be over 25 mm, the right one - over 15 mm. The papers should be contained:

—the title of the report in capitals:

—the name(s) of author(s), address(es) and country;

- abstract (50-100 words) and keywords;

—the complete text (introduction, method, figures, results, originality, applications, conclusions and references).

The papers will be reviewed for their scientific contents and authors will be notified of acceptance or rejection by May 1st, 1997. The revised and final versions of accepted papers must arrive in camera-ready form before June 1st, 1997. The accepted papers will be published in PROCEEDINGS (with ISBN) which will be deposited in over 15 libraries in the World (see p.9).

We invite submissions of papers presenting original research in topics including (but not limited) the following areas:

# A. Computer Systems:

- (1) CAD/CAM in Electronics:
- (2) Computer Control Systems: (3) Networking and Distributed Systems;
- (4) Computer Architectures and Applications;
- (5) Computer Modelling and Simulation;
- (6) System Design and Optimization.

# B. Computer-Aided Applications:

- (1) Computers and Automated Applications;
- (2) Automation of Research Experiment:
- (3) CASE and Programming; (4) Information Systems and Data Management;
- (5) Artificial Intelligence and Knowledge Systems;
- (6) Computer Applications in Education.

#### CAD RESEARCH AND DEVELOPMENT CENTRE

BULGARIA, Sofia 1113, P.O. Box 112

Phone: (+359 2) 705 257 Fax: (+359 2) 703 556

President: Plamen MATEEV, M.Sc., MBA



The "PROGRESS" CAD R&D Centre is established in 1982 with the assistance of United Nations Development Programme (UNDP), and the Executing Agency - UNIDO and offers:

- · CAD/CAE/CAM/GIS/IT Software Products and Systems;
- · Consultations and Engineering;
- · Education and Training.

Our philosophy of comprehensive service is based on integration of investigation, design and implementation activities into a total approach to solving the real-life needs of our customers.



Technical University - Sofia BULGARIA 1756 Sofia, Studentski Grad Phone: (+359 2) 636-32-37 Telex: 22 575

National Science Fund Ministry of Education, Sciene and Technologies Bulgaria





Union of Scientists in Bulgaria 1504 Sofia, 35 Oborishte str. FESTO KG, Postfach 6040, Ruiter Strase 82, D-7300 Esslingen 1 FESTO Ges. m.b.H., Lutzowgasse 14, A-1141 Wien FESTO AG, Moosmattstrasse 24, CH-8953 Dietikon/Zurich

FESTO - Bulgaria EOOD, Tintjava 15-17, 1113 Sofia, Bulgaria tel. (2) 685-262; 687-367; tlx. 23749; fax (2) 685-008

# Überall in der Welt der Automatisierungstechnik



# About 10-th Anniversary of the SAER Conference

I am pleased warmly to welcome all participants of the International Conference 'Systems for Automation of Engineering and Research'. This 10-th anniversary issue is held under the patronage of the Ministry of Education, Science and Technologies.

Created in 1987 as National Youth School with International Participation this annual event grew up and since 1991 it has transferred into International Conference on Systems for Automation of Engineering and Research, which technical content covers a wide range of interests in Automation, Electronics, and Communication. Despite evident economic problems the Conference continued to enhance and extend its activities. Moreover, in last two years, one third of the published papers have been submitted by foreign authors. As an example, in 1995 there were participants from Poland, Belgium, Belarus, Russia, Portugal, Ukraine, The Netherlands, Macedonia. Over the last three years, according to the international requirements for such events, the official language for papers presentation as well as in the Conference Proceedings is English.

Thanks to the endorsement of the National Center for Information and Documentation (NACID) - Sofia, the Conference Proceedings is deposited in about 20 world famous libraries. Since 1991 a satellite second stream of the Conference is DECUS National User Group seminar aiming effective utilization of up-to-date computer systems, manufactured by Digital Equipment Corporation. Our thanks to Mr. Pl. Mateev - Chairman of DECUS NUG Bulgaria and CAD R&D Center "Progress" for the participation and valuable support.

I wish to acknowledge many peoples for their contribution to the Conference. Some special thanks to the first Chairman D. Batanov and to my colleagues R. Romansky and I. Tashev. Finally, I take the opportunity to extend our gratitude to the sponsorship organizations - Ministry of Education, Science and Technologies of Bulgaria and National Science Fund, Union of Scientists in Bulgaria, Technical University of Sofia, FESTO Bulgaria and to all which helped us in making this Conference success.

On behalf of the International Program Committee of SAER'96, we wish you a pleasant stay in St. Constantin resort and hope that all of you will enjoy both the scientific activities of the Conference and the cultural and tourist attractions of the Varna region. We are looking forward to meeting you at the next Conference editions.

Yours Sincerely,

A.Popov,

Chairman of SAER'96

# INTEGRAL METHODS FOR INVESTIGATION OF TWO DIMENSIONAL TWO-PHASE TURBULENT JETS

Assoc. prof. I. S. Antonov, Assoc. prof. M. S. Angelov
Technical University - Sofia Higher Institute of Food Technology - Plovdiv
Bulgaria Bulgaria

#### ABSTRACT

The integral methods for investigation of jet stream find a wide application in the contemporary theory of the turbulent jets. This can be explained with their possibilities for obtaining comparatively exact solutions using a simpler mathematical apparatus. The main moment in these methods is the replacement of the private differential equations for the jet boundary layer with integral relations, which are most often simple differential equations.

The integral methods are considerably easier for application in comparison with the numerical methods for a direct integration of equations for motion; they require not so much powerful computer facilities and less machine time. They are very well physically substantiated, because the integral conditions used in their greater part are based on such proved conceptions like quantity of motion, momentum of the quantity of motion, turbulent energy, preservation of mixtures contents, etc.. A definite positive quality of the integral methods is their visualaids, while for their application in solving concrete problems it is necessary to have a deep and profound knowledge of the object under investigation. A basic necessity in applying the integral methods is the issuing of normalized cross speed and of the other parameters distribution. It should be issued according to known experimental data related to analogical or close to the reviewing stream. The distribution of two dimensional two-phase turbulent jets in a companion medium of the carrier (gas) phase has been discussed in this article, using the integral methods. The good coincidence dives advantage for using the method described for investigation of two-phase turbulent jets.

#### INTRODUCTION

The integral methods belong to the class of the boundary layer methods in solving turbulent jets. As in each method used as far as they're concerned, the problem about the accuracy of the decisions made is of importance. It should be said that the deviation of the numerical results of the experiment does not surpass the errors imposed by the used semi-empirical dependencies of parameters distribution of the stream, the used models of turbulence, etc. It should be underlined that in no case the numerical solutions of given problems are not the ground for neglecting the investigation integral methods. The completeness of a scientific investigation requires the simultaneous simulation of a given stream by means of integral and numerical methods [4]. This leads to a greater completeness of the solution because both methods mutually complement and enrich each other. We should not miss one more important advantage of the integral methods - the necessity from a considerably smaller in volume and quality information described to be input into the machine as well as the possibility to use integral parameters for analysis of the results obtained [1,2,3].

#### **METHOD**

The equations in an integral type which describe the distribution of two-phase two dimensional turbulent jets in a companion medium from the carrier phase, have the following aspect:

1. 
$$\frac{\partial}{\partial x} \int_{0}^{\infty} \rho_{\mu} u_{\rho} \chi y^{j} dy = 0$$

2. 
$$\frac{\partial}{\partial x} \int_{0}^{\infty} \rho_{g} u_{g} \left( u_{g} - u_{2} \right) y^{j} dy + \frac{\partial}{\partial x} \int_{0}^{\infty} \rho_{p} u_{p}^{2} y^{j} dy = 0$$

$$3. \qquad \frac{\partial}{\partial x} \int_{0}^{\infty} \rho_{g} u_{g} \left(u_{g} - u_{2}\right)^{2} y^{j} dy = -2 \int_{0}^{\infty} \rho_{g} v_{tg} \left(\frac{\partial u_{g}}{\partial y}\right)^{2} y^{j} dy - 2 \int_{0}^{\infty} \left(u_{g} - u_{2}\right) F_{x} y^{j} dy$$

$$\textbf{4.} \qquad \frac{\partial}{\partial x} \int\limits_{0}^{\infty} \rho_{\mathfrak{p}} u_{\mathfrak{p}}^{3} y^{j} dy = -2 \int\limits_{0}^{\infty} \rho_{\mathfrak{p}} v_{\mathfrak{tp}} \left( \frac{\partial u_{\mathfrak{p}}}{\partial y} \right)^{2} y^{j} dy + 2 \int\limits_{0}^{\infty} u_{\mathfrak{p}} F_{x} y^{j} dy$$

$$5. \qquad \frac{\partial}{\partial x} \int\limits_0^\infty \!\! u_{\mathfrak{p}} \chi^2 y^j dy = -2 \int\limits_0^\infty \!\! \rho_{\mathfrak{g}} y \frac{v_{\mathfrak{tp}}}{Sc_{\mathfrak{g}}} \left( \frac{\partial \chi}{\partial y} \right) \! y^j dy \; ,$$

where j=0 for plane, and j=1 for axially symmetrical jets.

The equation 1 represents in itself the condition for keeping the content of mixtures in the stream. The quantity of motion can be described from the equation 2. In this case the equations for quantity and motion of the carrier (gas) phase and of the mixtures are united. This is done with the purpose to universalize the equation in order to be applied also in these case when the two-phase jet is formed after it has been flowed out in the environment, for example in dispersing liquids, pulverization, etc.. By means of this equation record the possibility for inner redistribution of quality of motion between the phases can be illustrated.

The equations 3, 4 describe the turbulent energy of the gas medium and of the mixtures. On their right side figure the turbulent tangential voltages, respectively turbulent viscosity and integral of the inter-phase interaction forces.

The equation 5 is in itself an integral condition of a higher order as regards the mixtures parameters. As it is underlined in [5], as well, such conditions do not have a definite physical interpretation but their usage for closing up the system of equations of motion is embossed. Because from a mathematical point of view they are perfectly well explained, their application do not decrease the accuracy of investigation.

To the system of equations 1 - 5 a closing condition is added which gives the connection between the dynamic and diffuse boundary layer.

6. 
$$Ru = Sc_1Rp$$

The system of equations put down above by means of the input exponent j describes the distribution of flat (at j = 0) and of axially symmetric (j = 1) jets. The processing of the equations will be done in the most general aspect related to the motion of two-dimensional jets in a companion medium.

When solving equations 1÷6 the same similarity for normalized cross distribution of the jet [5] parameters is accepted.

7. 
$$\frac{u_{\mu} - u_{2}}{u_{\mu max} - u_{2}} = \frac{u_{p}}{u_{n max}} = \exp(-K_{u}\eta^{2}); \frac{\chi}{\chi_{m}} = \exp(-K_{\chi}\eta^{2})$$

where,  $k_y = Sc_y k_y$  and the constant  $k_z$  can be determined at a rotation degree S = 0.

The selection of expressions describing the normalized cross distribution of parameters can be done at the discretion of the author in solving a concrete problem and should not obligatorily be proposed here.

The turbulent viscosity  $\nu_{tg}$  and  $\nu_{tp}$  can be determined after a modification of the model of Shetz [4,6]. The following expression is proposed for the turbulent viscosity.

$$v_{tg} = B[f(Re_d).f(\chi_0)]\delta_i\Delta u_{imax}$$

where: B = 0,01 $\pm$ 0,03 proportionality constant d - thickness of the boundary jet layer, respectively of the gas phase and for the mixtures  $\Delta u_{imax}$  - maximum velocities difference.

As regards the function  $f(Re_d)$  an analogical dependence to that for determining the resistance coefficient is proposed to be used.

For example in this study it is accepted that,

$$f(Re_d) = 1 + b_1 Re_d^{0.5} + b_2 Re_d, \quad f(\chi_0) = (1 + \chi_0)^{-3/2}$$

where [9] is taken 
$$b_1 = 0.179, b_2 = 0.013, Re_d = \frac{u_p d_p}{v_n}$$

The input designations in the equations worked out are given in [4].

On the basis of the review done and normalization, we obtain the following system of equations

8. 
$$A_{11}\chi_{max}\overline{u}_{pm}\overline{x}^2 = G_1$$

$$9. \hspace{1cm} A_{21}\overline{u}_{gm}^{*^{2}}\overline{x}^{j+1} + A_{22}m\overline{u}_{gm}^{*}\overline{x}^{j+1} + A_{24}\chi_{m}\overline{u}_{gm}^{2}\overline{x}^{j+1} = I_{1}$$

$$10. \qquad \frac{\partial}{\partial x} \Big[ A_{41} \overline{u}_{gm}^{\star^*} \overline{x}^{j+1} + A_{42} m \overline{u}_{gm}^{\star^2} \overline{x}^{j+1} \Big] = A_{44} \overline{u}_{gm}^{\star^*} Ru - A_{45} \overline{u}_{gn}^{\star} \Big( \overline{u}_{gm}^{\star} - \overline{u}_{pm} + m \Big)^2 \, \overline{x}^{j+1} \Big]$$

$$11. \qquad \frac{\partial}{\partial x} \Big[ A_{51} \chi_m \overline{u}_{pm}^3 \overline{x}^{j+1} \Big] = - A_{52} \chi_m \overline{u}_{pm}^3 Ru + A_{53} \chi_m \overline{u}_{pm} \Big( \overline{u}_{gm}^{\bullet} - \overline{u}_{pm} + m \Big)^2 \overline{x}^{j-1}$$

12. 
$$\frac{\partial}{\partial x} \left[ A_{71} \chi_m^2 \overline{u}_{pm} \overline{x}^{j+1} \right] = -A_{72} \chi_m^2 \overline{u}_{pm} \overline{R} u$$

13. 
$$\overline{R}u = Sc, \overline{R}p$$

where the values of Aii are given in [4].

On the basis of the system of equations  $(8 \div 13)$  is built up on the algorithm for calculating the stream.

Equation (8) is differentiated along  $\bar{x}$  and we obtain

$$14. \qquad \frac{1}{\chi_{_{m}}}\frac{\partial \chi_{_{m}}}{\partial \overline{x}} = -\frac{1}{\overline{u}_{_{pm}}}\frac{\partial \overline{u}_{_{pm}}}{\partial \overline{x}} - (j+1)\frac{1}{\overline{x}}$$

From equation 9 after differentiation along  $\bar{x}$  and the respective processing it follows

15. 
$$\frac{1}{\chi_m} \frac{\partial \chi_m}{\partial \overline{x}} = -\frac{A_{72}}{A_{71}} \frac{Ru}{\overline{x}^{j+1}}$$

In order to determine the term figuring on the right side of equation 11 which contains the difference between the maximum velocities of the carrier-medium and of the mixtures, we shall solve the equation of quantity of mixtures motion, which has the appearance:

$$\frac{\partial}{\partial x} \int_{0}^{\infty} \rho_{p} u_{p}^{2} y^{j} dy = \int_{0}^{\infty} F_{x} y^{j} dy$$

The integrals in this equation should be solved as follows

$$\frac{\partial}{\partial x} \Bigg[ \rho_{g} \chi_{m} u_{pm}^{2} x^{j+1} \int\limits_{o}^{\infty} \frac{\chi}{\chi_{m}} \Bigg( \frac{u_{p}}{u_{pm}} \Bigg)^{2} \eta^{j+1} = \rho_{g} \chi_{m} \bigg( u_{g} - u_{pm} \bigg)^{2} x^{j+1} \int\limits_{o}^{\infty} K_{x} \frac{\chi}{\chi_{m}} \Bigg( \frac{u_{p}}{u_{pm}} \Bigg)^{2} \eta^{j} d\eta \Bigg]$$

of which after the normalization of the variables and input of the respective designations for the integrals, the following expression is obtained

$$16. \qquad \frac{\partial}{\partial x} \left[ \chi_m \overline{u}_{pm}^2 \overline{x}^{j+1} A_{24} \right] = \chi_m \left( \overline{u}_{gm} - \overline{u}_{pm} \right)^2 \overline{x}^{j+1} A_{45}$$

by the right side of which the term contain the velocities difference square is replaced in equation 16.

Equations 14 and 15 are equalized from where the relation is determined

17. 
$$\frac{Ru}{\overline{x}^{j+1}} = -\frac{A_{71}}{A_{72}} \left[ \frac{1}{\overline{u}_{pm}} \frac{\partial \overline{u}_{pm}}{\partial \overline{x}} + \frac{j+1}{\overline{x}} \right]$$

After 16 and 17 have been replaced in the equation for the turbulent energy for the mixtures, we obtain

18. 
$$\frac{d\overline{u}_{pm}}{u_{pm}} = -(j+1)N_1 \frac{d\overline{x}}{\overline{x}}$$

where: 
$$N_1 = \frac{A_{52}A_{71}}{A_{72}A_{51-}A_{53}A_{24}A_{72} - A_{71}A_{53}}$$

We impose (j + 1)N1 = N of which it follows that

19. 
$$\frac{d\overline{u}_{pm}}{u_{nm}} = -N \frac{d\overline{x}}{\overline{x}}$$

The solution of 14 has the appearance

20.  $\overline{u}_{pm} = Mu\overline{x}^{-N}$ , where the integration constant Mu is determined by means of the transient cross-section co-ordinate  $x_p$ :  $Mu = x_p^N$  at  $x_p$  and Mr are respectively equal to

$$X_{_{p}} = \frac{1}{Mr} \frac{1.73 \left(1 + \chi_{_{0}}\right) \sqrt{1 + \chi_{_{0}}}}{\left(1 + 0.5 \chi_{_{0}}\right) \left(0.584 + 0.691 \chi_{_{0}}\right)} \text{ along [1]} \quad Mr = \frac{A_{_{71}}}{A_{_{72}}} \left[ \left(j + 1\right) - N \right] \frac{1 - m}{1 + \chi_{_{m}} m}$$

After processing, from equation 17 we obtain

21.  $Ru = Mr\bar{x}$ 

With the definite dependence for  $\overline{u}_{_{pm}}$  according to 20, we replace in equation 8 where from there follows an expression for calculating of  $\chi_{_{m}}$ :

22. 
$$\chi_{\text{m}} = M_{\chi} \overline{x}^{-(2-N)} \text{, where } M_{\chi} = \frac{G_{1}}{A_{11} M u}$$

The equation for quantity of motion 9 is processed according to the following way

$$A_{21}\overline{x}^2 u_{gm}^{*2} + A_{22} m \overline{x}^2 u_{gm}^* - (I_1 - A_{24} \chi_m u_{pm}^2 x^2)$$
, that can be written also in the type

23. 
$$A_{35}\overline{u}_{mm}^{*2} + A_{36}\overline{u}_{mm}^{*} - I_{12} = 0$$

in which the designations have been introduced

$$A_{25} = A_{21}\bar{x}^2$$
;  $A_{26} = A_{22}m\bar{x}^2$ ;  $I_{12} = I_1 - A_{24}\chi_m\bar{x}^2\bar{u}_{pm}^2$ 

The determinant of 23 has the appearance

24. DE = 
$$A_{26}^2 + 4A_{25}I_{12}$$

The solution of 23 gives the following dependence for determining of the velocity difference for the carrier (gas) phase.

25. 
$$\overline{u}_{gm}^* = \frac{-A_{26} + \sqrt{DE}}{2A_{25}}$$

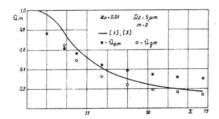
From the connection 8 the widening of the diffuse boundary layer can be calculated.

26. 
$$Rp = \frac{Ru}{Sc.}$$

At the equation diagram used in such a way, equation 10 can be used for control of the results obtained. Of course, the calculation cannot be organized in such a way that the additional integral condition 12 cannot be used for the solution but in that way the possibility for an additional check is lost by one physically explained integral condition of the results from the numerical solution.

## RESULTS

The test results are shown on fig.1. for the case when the particle size is minimum and concentration is disappeared. Comparison is done with the results from [1,3]. A comparison between the numerical results and experimental ones from [3] are given on fig.2. The good coincidence dives advantage for using the method described for investigation of two-phase turbulent jets.



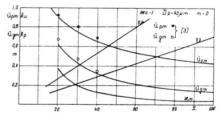


Fig. 1. Test case - experimental results from [1.3]

Fig.2. Comparison between the numerical results and experimental from[3]

#### REFERENCES

- Abrmovich G.N., T.A.Girchovich, O vlianii Razmera Chastic ili Capel na Difuziu Primesi v Turbulentnoi Strue, Izv. AN USSR, MJG, 4, 1975.
- 2. Vanatoa, V.A., M.K.Laats, A.N.Kartuchinsky, Integralni Method Rascheta Dvukhfaznoi Neravnovesnoi Struy, Izv. AN EUUS,t.26, 4, 1977, p.p 446-449.
- 3. Kartuchinsky A.I., F.A.Fishman, Rascheta Osnovnovo Uchastka Dvukhfaznoi Turbulentnoi Struy, T.D.T. AN ESSR, 1979,p.p. 137-141.
- 4. Antonov I.S., N.T.Nam, Numerical Method fo Modelling of Two-phase Turbulence Swirling Jets, Intern. Symposium on Hydro-Aerodinamics in Marine Engineering, Hadmap 91, 28 Oct- 1 Nov., 1991. Proceedings, Vol.-, 34 1 34 5.
- 5. Gupta A., D. Lilli, N. Saired, Zauruchenie potocy. M., Mir, 1987.
- Shetz. D., Turbulentnoe Techenie. Processji Vduva i Peremeshivanija, M., Mir, 1984.